











Conform to CE standard

Typical Features

- ♦ Wide input voltage range 4:1
- ◆High efficiency up to 90%
- ◆Low no-load power consumption
- ◆Operating Temperature: -40°C to +105°C
- ◆High isolation voltage, input-output 1500VDC, input-case 1500VDC
- Protection: Input under voltage, output over voltage, short circuit, over current, over temp
- Standard 1/2 brick

ZBD300-24S24A high efficiency 1/2 brick dc-dc converter, rated input voltage 24VDC, output 24V/300W, no minimum load, wide input 9-36VDC,regulated single output, high isolation insulation voltage, allowing operating temperature up to 105 °C, with input under-voltage protection, output over-current, over-voltage, over-temperature, short-circuit protection, remote control and remote compensation, output voltage regulation and other functions.

Typical Product List							
Part no	Input voltage range (VDC)	Output power (W)	Output voltage (VDC)	Output current (A)	Ripple & Noise (mV)	Full load efficiency(%) Min/Typ.	Note
ZBD300-24S24AC	9-36			40.5	240	88/90	Standard positive logic
ZBD300-24S24AN		000	0.4				Standard negative logic
ZBD300-24S24AC-H		300	24	12.5			Heatsink positive logic
ZBD300-24S24AN-H							Heatsink negative logic

Note: under 18V input, the output power derates linearly:9V input, maxi output power is 200W.

Input Specification					
Item	Operating conditions	Min.	Тур.	Max.	Unit
Max input current	9V input voltage, full load output			30	А
No load input current	Rated input voltage			50	mA
Input surge voltage (1sec. max.)	Inputs above this range may cause permanent damage	-0.7		60	
Start up voltage				10	VDC
Input under voltage protection	No-load test, full-load test will have over current protection in advance			9	VDC
Positive logic: CNT is suspended or connected to 3.5-15V to turn on, connected to 0-1.2V to turn off				Reference	
Control Pin(CNT)	Negative logic: CNT is suspended or connected to 3.5-15V to turn off, connected to 0-1.2V to turn on				

Output Specification					
Item	Working conditions	Min.	Тур.	Max.	Unit
Output Voltage Accuracy	Nominal input voltage, 0%-100% load		±0.2	±1	%









Line Regulation	Full load, input voltage from low to high		±0.1	±0.2	
Load Regulation	Nominal input voltage, 10%-100% load		±0.1	±0.2	
Transient recovery time	250/ load atom shares (atom rate 4A/50C)		200	250	uS
Transient Response Deviation	25% load step change (step rate 1A/50uS)	-5		5	%
Temperature Drift Coefficient	Full load	-0.02		+0.02	%/℃
Ripple & Noise	20M bandwidth, external capacitor above 220uF		150	240	mVp-p
Output voltage adjustment (TRIM)		-10		+10	%
Output voltage remote compensation (Sense)				105	%
Over temp protection	Maximum temperature of product metal substrate surface	105	115	125	$^{\circ}$
Output over voltage protection		125		140	%
Output over current protection		13		15	А
Output short circuit protection		H	liccup, conti	nuous, self-re	ecovery

General Specification						
Item	Operating of	Operating conditions		Тур.	Max.	Unit
	I/P-O/P	Test 1min, leakage current < 3mA	1500			VDC
Isolation Voltage	I/P-Case	Test 1min, leakage current < 3mA	1500			VDC
	O/P-Case	Test 1min, leakage current < 3mA	500			VDC
Insulation resistance	I/P-O/P	Insulation voltage 500VDC	100			ΜΩ
Switching frequency				300		KHz
MTBF			150			K hours

Environmental characteristics					
Item	Operating conditions	Min.	Тур.	Max.	Unit
Operating Temperature	See temperature derating curve	-40		+105	$^{\circ}$
Storage Humidity	No condensing	5		95	%RH
Storage Temperature		-40		+125	
Soldering resistance of pins	The solder joint is 1.5mm away from the shell, and the			+350	$^{\circ}$
	soldering time< 1.5S				
Cooling requirements		EN60068-2-1			
Dry heat requirement		EN60068-2-2			
Damp heat requirement		EN60068-2-30			
Shock and vibration		IEC/EN 61373 Body 1 Class B			

EMC Ch	EMC Characteristics(EN50155)				
	CE	EN50121-3-2	150kHz-500kHz 79dBuV		
EMI		EN55016-2-1	500kHz-30MHz 73dBuV		
CIVII	RE	EN50121-3-2	30MHz-230MHz 40dBuV/m at 10m		
KE	EN55016-2-1	230MHz-1GHz 47dBuV/m at 10m			
	ESD	EN50121-3-2	Contact ±6KV/Air ±8KV	perf. Criteria A	
	RS	EN50121-3-2	10V/m	perf. Criteria A	
EMS	EFT	EN50121-3-2	±2kV 5/50ns 5kHz	perf. Criteria A	
	Surge	EN50121-3-2	line to line \pm 1KV (42 Ω , 0.5 μ F)	perf. Criteria A	
	CE	EN50121-3-2	0.15MHz-80MHz 10 Vr.m.s	perf. Criteria A	

Version: A/0 Date: 2022-09-01

Page 2 of 6

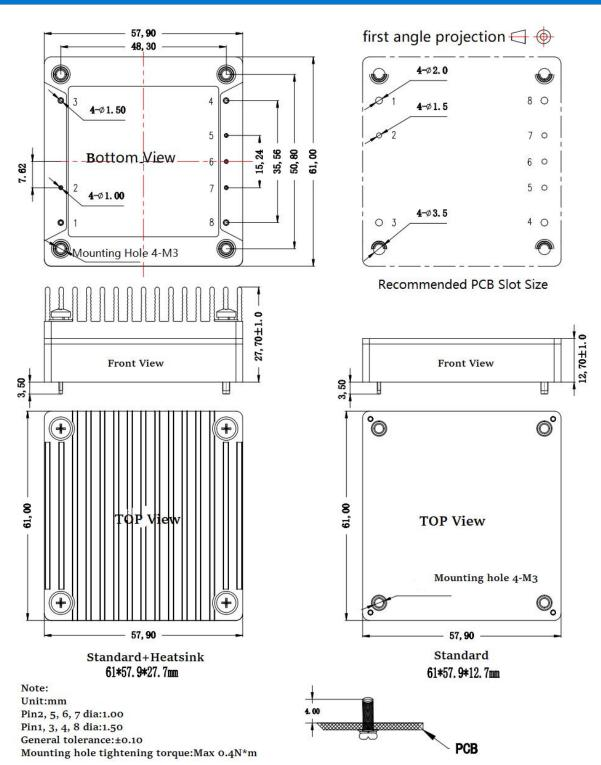






Physical Characteristics			
Case Materials	letal bottom shell + black flame retardant material shell (UL94-V0)		
Heat sink	Dimension 61*57.9*15mm, weight 65g, aluminum alloy, anodized black		
Cooling method H	Conduction cooling or forced air cooling		
Product Weight	Standard 120g, with heatsink 188g		

Dimension and Pin-Out



Version: A/0

Date: 2022-09-01



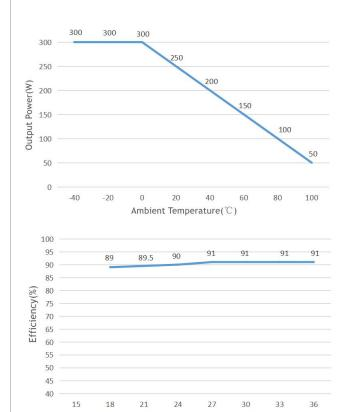


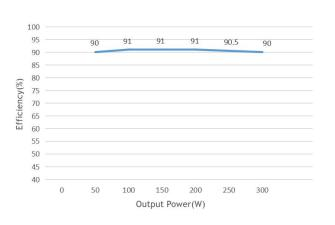




	1	2	3	4	5	6	7	8
Pin-out	Vin+	CNT	Vin-	Vout-	-S	TRIM	+S	Vout+

Product Characteristic Curve





Note:

1. Both the temperature derating curve and the efficiency curve are tested with typical values;

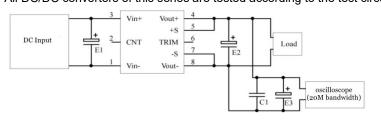
Input Voltage(V)

2. The temperature derating curve is tested according to our laboratory test conditions. If the actual environmental conditions used by customers are inconsistent, it is necessary to ensure that the temperature of the aluminum casing of the product does not exceed 100 °C, and it can be used within any rated load range.

Design Reference

1.Ripple& Noise

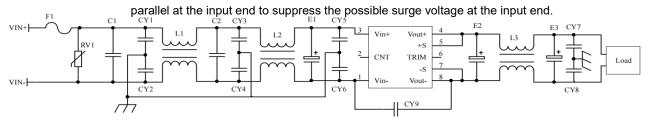
All DC/DC converters of this series are tested according to the test circuit recommended in the following figure before leaving the factory.



Capacitor value Output voltage	E1 (µF)	E2 (µF)	C1(µF)	E3 (µF)	
3.3VDC		1000			
5VDC		680			
12VDC	100				
		220	1	10	
48VDC					
	68	68			
110VDC	00	OO			

2. Recommended application circuit

If customer does not use the circuit recommended by our company, please be sure to connect an electrolytic capacitor of at least 100 μF in

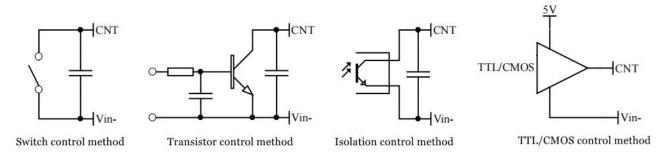






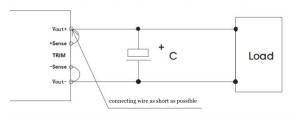
F1	T30A/250V fusing		
RV1	14D 63V Varistor		
C1,C2	105/200V Polyester Film Capacitor		
CY1,CY2,CY3,CY4,CY5,CY6	472/250Vac safety Y2 capacitor		
CY7,CY8	103/2KV Ceramic Capacitor		
CY9	471/250Vac safety Y2 capacitor		
E1	470μF/63V Electrolytic Capacitor		
E2, E3	220μF/35V Electrolytic Capacitor		
L1,L2	inductance is greater than 3mH, and the over current 30A temperature rise is less than 25 $^{\circ}\mathrm{C}$		
L3	inductance is greater than 0.2mH, and the over current 13A temperature rise is less than 25 $^{\circ}\mathrm{C}$		

3. Remote control terminal (CNT) control method application recommendation



4. Sense usage and precautions

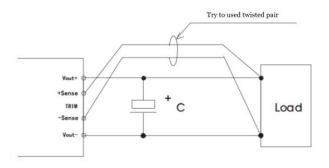
(1) Without far-end compensation:



Precautions:

- 1. Do not use remote compensation, make sure Vout+ and Sense+, Vout- and Sense- are short-circuited;
- 2. The connection between Vout+ and Sense+, Vout- and Sense- should be as short as possible and close to the pins, otherwise the module may become unstable.

(2) Using remote compensation



Precautions:

- 1. When the long-end compensation lead is used, the output voltage may be unstable;
- 2. If remote compensation is used, please use twisted pair or shielded wire, and keep the lead wire as short as possible;
- 3. Please use wide PCB leads or thick wires between the power module and the load, and keep the line voltage drop below 0.3V to ensure that the power output voltage remains within the specified range;
 - 4. The impedance of the leads may cause the output voltage to oscillate or have larger ripples. Please verify it before use.

5. Use of TRIM and calculation of TRIM resistance

Guangzhou Aipu Electron Technology Co., Ltd Add: Building 4, HEDY Park, No.63, Punan Road, Huangpu Dist, Guangzhou, CN.

Email: market@aipu-elec.com Tel: 86-20-84206763 Fax: 86-20-84206762 Hotline:400-889-8821 Website: http://aipulnion-power.com/

Version: A/0

Date: 2022-09-01







The relationship between output change voltage $\triangle U$ and resistance is as follows:



6. This product does not support the use of direct parallel connection to increase the power. If you need to use it in parallel, please consult our technical staff.

Others

- 1 The warranty period of this product is two years. During the normal damage, it will be repaired free of charge. Damages caused by errors in the use method or manufacturing technology, a paid service is provided.
- 2. Our company can provide product customization and matching filter modules. For details, please contact our technical staff directly.