## AIPULNION®

## DC/DC Converter 1/4 Brick ZCD150-48S15 Series





Conform to CE Standard

## **Typical Features**

- Wide input voltage range 2:1
- High efficiency up to 90%
- Low no-load power consumption
- ◆ Operating Temperature: -40 °C to +105 °C
- High isolation voltage, input-output 1500VDC, input-case 1500VDC
- Protection: Input under voltage, output over voltage, short circuit, over current, over temp
- Standard 1/4 brick

**ZCD150-48S15** high efficiency 1/4 brick dc-dc converter, rated input voltage 48VDC, output 15V/150W, no minimum load, ultra wide input 36-75VDC, regulated single output, high isolation insulation voltage, allowing operating temperature up to 105 °C, with input under-voltage protection, output over-current protection, over-voltage protection, over-temperature protection, short-circuit protection, remote control and remote compensation, output voltage regulation and other functions.

<b>Typical Product List</b>								
Part no	Input voltage range (VDC)	Output power (W)	Output voltage (VDC)	Output current (A)	Ripple & Noise (mV)	Full load efficiency(%) Min/Typ.	Note	
ZCD150-48S15C	36-75	450		40	450		Standard positive logic	
ZCD150-48S15N			45				Standard negative logic	
ZCD150-48S15-H		36-75	-75 150	15	10	150	88/90	Heatsink positive logic
ZCD150-48S15N-H							Heatsink negative logic	

Input Specification							
Item	Operating conditions	Min.	Тур.	Max.	Unit		
Max input current	36V input voltage, full load output			5	А		
No load input current	Rated input voltage			20	mA		
Input surge voltage (1sec. max.)	Inputs above this range may cause permanent damage	-0.7		80			
Start up voltage				36	VDC		
Input under voltage protection	No-load test, full-load test will have overcurrent protection in advance			34	VDC		
	Positive logic: CNT is suspended or connected to 3.5-15V to turn on, connected to 0-1.2V to turn off						
Control Pin(CNT)	Negative logic: CNT is suspended or connected to 3.5-15V to turn off, connected to 0-1.2V to turn on						

Output Specification								
Item	Working conditions	Min.	Тур.	Max.	Unit			
Output Voltage Accuracy	Nominal input voltage, 10% load		±0.5	±1.0	%			

 Guangzhou Aipu Electron Technology Co., Ltd
 Add: Building 4, HEDY Park, No.63, Punan Road, Huangpu Dist, Guangzhou, CN.

 Email: market@aipu-elec.com
 Tel: 86-20-84206763
 Fax: 86-20-84206762
 Hotline:400-889-8821
 Website: http://aipulnion-power.com/

 Guangzhou Aipu Electron Technology Co., Ltd reserves the copyright and right of final interpretation.
 Version: A/0
 Date: 2023-08-31
 Page 1 of 5

# AIPULNION®

## DC/DC Converter 1/4 Brick ZCD150-48S15 Series



Line Regulation	Full load, input voltage from low to high		±0.2	±0.5	
Load Regulation	Nominal input voltage, 10%-100% load		±0.2	±0.5	
Transient recovery time	05% has distant them as (star asts 44/50-0)		200	250	uS
Transient Response Deviation	25% load step change (step rate 1A/50uS)	-5		5	%
Temperature Drift Coefficient	Full load	-0.02		+0.02	%/°C
Ripple & Noise	20M bandwidth, external capacitor above 220uF		120	150	mVp-p
Output voltage adjustment (TRIM)		-20		+10	%
Output voltage remote compensation (Sense)				105	%
Over temp protection	Maximum temperature of product metal substrate surface	105	115	125	°C
Output overvoltage protection		125		150	%
Output overcurrent protection		11		14	А
Output short circuit protection		Hiccup, continuous, self-recovery			

General Specification							
Item	Operating c	onditions	Min.	Тур.	Max.	Unit	
Isolation Voltage	I/P-O/P	Test 1min, leakage current < 3mA			1500	VDC	
	I/P-Case	Test 1min, leakage current < 3mA			1500	VDC	
	O/P-Case	Test 1min, leakage current < 3mA			500	VDC	
Insulation resistance	I/P-O/P	Insulation voltage 500VDC	100			MΩ	
Switching frequency				210		KHz	
MTBF			150			K hours	

Environmental characteristics							
Item	Operating conditions	Min.	Тур.	Max.	Unit		
Operating Temperature	See temperature derating curve	-40		+105	°C		
Storage Humidity	No condensing	5		95	%RH		
Storage Temperature		-40		+125			
Soldering resistance of pins	The solder joint is 1.5mm away from the shell, and the			+350	°C		
	soldering time< 1.5S						
Cooling requirements		EN60068-2-1					
Dry heat requirement		EN60068-2-2					
Damp heat requirement		EN60068-2-30					
Shock and vibration		IEC/EN 61373 Body 1 Class B					

### **EMC Characteristics(EN50155)**

	iaracteristics(i	ENDUTDD)		
	CE	EN50121-3-2	150kHz-500kHz 79dBuV	
EMI RE	UE .	EN55016-2-1	500kHz-30MHz 73dBuV	
	DE	EN50121-3-2	30MHz-230MHz 40dBuV/m at 10m	
	RE	EN55016-2-1	230MHz-1GHz 47dBuV/m at 10m	
	ESD	EN50121-3-2	Contact ±6KV/Air ±8KV	perf. Criteria A
	RS	EN50121-3-2	10V/m	perf. Criteria A
EMS	EFT	EN50121-3-2	±2kV 5/50ns 5kHz	perf. Criteria A
	Surge	EN50121-3-2	line to line ± 1KV (42 $\Omega$ , 0.5 $\mu$ F)	perf. Criteria A
	CE	EN50121-3-2	0.15MHz-80MHz 10 Vr.m.s	perf. Criteria A

 Guangzhou Aipu Electron Technology Co., Ltd
 Add: Building 4, HEDY Park, No.63, Punan Road, Huangpu Dist, Guangzhou, CN.

 Email: market@aipu-elec.com
 Tel: 86-20-84206763
 Fax: 86-20-84206762
 Hotline:400-889-8821
 Website: http://aipulnion-power.com/

 Guangzhou Aipu Electron Technology Co., Ltd reserves the copyright and right of final interpretation.
 Version: A/0
 Date: 2023-08-31
 Page 2 of 5


## AIPULNION

### DC/DC Converter 1/4 Brick ZCD150-48S15 Series



Physical Characteristics						
Case Materials Metal bottom shell + black flame retardant material shell (UL94 V-0)						
Heat sink	Dimension 61.0*39.0*15mm, weight 52g, aluminum alloy, anodized black					
Cooling method H	Conduction cooling or forced air cooling					
Product Weight	Standard 70g, with heatsink 125g					

### **Dimension and Pin-Out**



 Guangzhou Aipu Electron Technology Co., Ltd
 Add: Building 4, HEDY Park, No.63, Punan Road, Huangpu Dist, Guangzhou, CN.

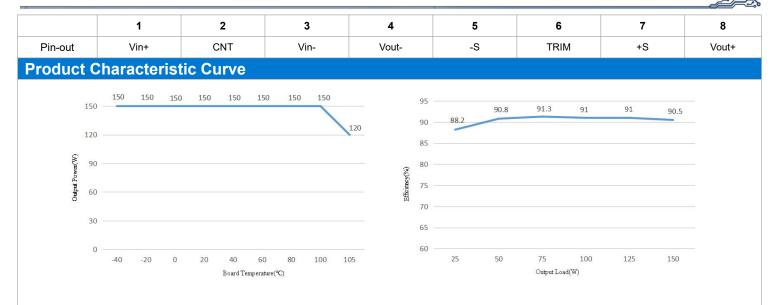
 Email: market@aipu-elec.com
 Tel: 86-20-84206763
 Fax: 86-20-84206762
 Hotline:400-889-8821
 Website: http://aipulnion-power.com/

 Guangzhou Aipu Electron Technology Co., Ltd reserves the copyright and right of final interpretation.
 Version: A/0
 Date: 2023-08-31
 Page 3 of 5

## AIPULNION®

### DC/DC Converter 1/4 Brick ZCD150-48S15 Series

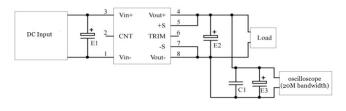




Note:

- 1. Both the temperature derating curve and the efficiency curve are tested with typical values;
- 2. The temperature derating curve is tested according to our laboratory test conditions. If the actual environmental conditions used by customers are inconsistent, it is necessary to ensure that the temperature of the aluminum casing of the product does not exceed 105 °C, and it can be used within any rated load range.

All DC/DC converters of this series are tested according to the test circuit recommended in the following figure before leaving the factory.

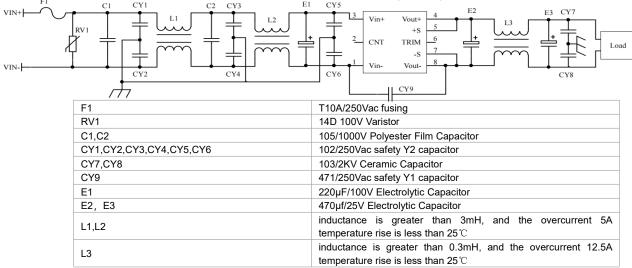


capacitor value Output voltage	E1 (µF)	E2 (µF)	C1(µF)	E3 (µF)	
3.3VDC		1000			
5VDC		680			
12VDC	100	220		10	
			1		
48VDC					
	68	68			
110VDC	00	00			

#### 1. Recommended application circuit

If customer does not use the circuit recommended by our company, please be sure to connect an electrolytic capacitor of at least 100 µF in

parallel at the input end to suppress the possible surge voltage at the input end.

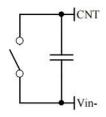


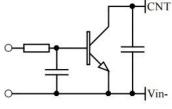
#### 2. Remote control terminal (CNT) control method application recommendation

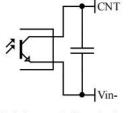
# AIPULNION

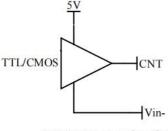
## DC/DC Converter 1/4 Brick ZCD150-48S15 Series











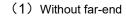
Switch control method

Transistor control method

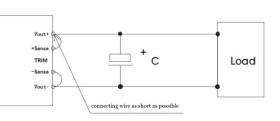
Isolation control method

TTL/CMOS control method

#### 3. Sense usage and precautions





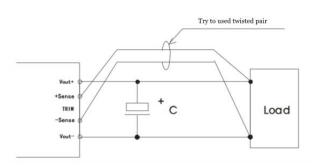


Precautions:

- 1. Do not use remote compensation, make sure Vout+ and Sense+, Vout- and Sense- are short-circuited;
- 2. The connection between Vout+ and Sense+, Vout- and Sense- should be as short as possible and close to the pins, otherwise the module may become unstable.

(2) Using remote

#### compensation



Precautions:

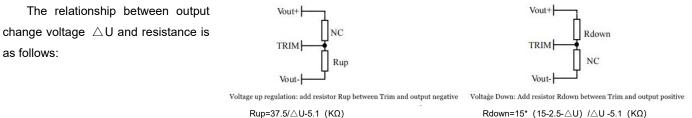
1. When the long-end compensation lead is used, the output voltage may be unstable;

2. If remote compensation is used, please use twisted pair or shielded wire, and keep the lead wire as short as possible;

3. Please use wide PCB leads or thick wires between the power module and the load, and keep the line voltage drop below 0.3V to ensure that the power output voltage remains within the specified range;

4. The impedance of the leads may cause the output voltage to oscillate or have larger ripples. Please verify it before use.

#### 4. Use of TRIM and calculation of TRIM resistance



## 5. This product does not support the use of direct parallel connection to increase the power. If you need to use it in parallel, please consult our technical staff.

#### Others

1 The warranty period of this product is two years. During the normal damage, it will be repaired free of charge. Damages caused by errors in the use method or manufacturing technology, a paid service is provided.

2. Our company can provide product customization and matching filter modules. For details, please contact our technical staff directly.

 Guangzhou Aipu Electron Technology Co., Ltd
 Add: Building 4, HEDY Park, No.63, Punan Road, Huangpu Dist, Guangzhou, CN.

 Email: market@aipu-elec.com
 Tel: 86-20-84206763
 Fax: 86-20-84206762
 Hotline:400-889-8821
 Website: http://aipulnion-power.com/

 Guangzhou Aipu Electron Technology Co., Ltd reserves the copyright and right of final interpretation.
 Version: A/0
 Date: 2023-08-31
 Page 5 of 5